



Standard Features & Accessories

All models include

- Commercial-type styling
- MagneQuick[™] induction power generators utilize magnetic energy for superior power, responsiveness, and efficiency
- Strong, wear-resistant glass ceramic top offers excellent cleanability
- Metal knobs with childproof, push-to-turn safety features

4B model includes

- Four elements
- o Left front— 9" 2,700 watts
- o Left rear—7" 1,800 watts o Right front-7" 1,200 watts
- o Right rear-9" 3,300 watts

6B model includes

- Six elements
- o Left front-7" 1,800 watts
- o Left rear-9" 2,700 watts o Center front-9" 2,700 watts
- o Center rear-7" 1,800 watts
- o Right front—7" 1,200 watts o Right rear—9" 3,300 watts

Model Options



VICU105-4B 30"W. Four-Element Cooktop

FINISH DETAILS FOR BOTH MODELS

- Stainless Steel/Black (SB) o Stainless steel trim/frame and control
- panel o Black glass and knobs
- Stainless Steel/White (SW)
- o Stainless steel trim/frame and control panel
- o White glass and knobs
- Brass Trim Option (BR)—nameplate, control panel frame, and knob bezels. Brass components have a durable protective coating for maintenance-free normal use.



VICU165-6B 36"W. Six-Element Cooktop

ORDERING INSTRUCTIONS

First specify model number, and then color code (VICU105-4BSS). If ordering optional brass trim, specify code at end (VICU105-4BSSBR).



PLANNING AND DESIGN GUIDE VIKINGRANGE.COM • 1-888-VIKING1





Dimensions & Specifications

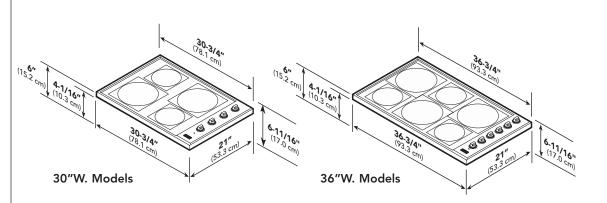
PRODUCT DIMENSIONS-OVERALL

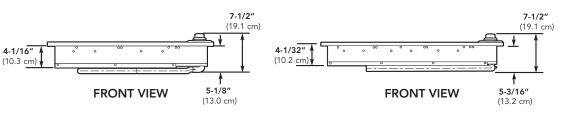


VICU105-4B 30"W. Four-Element Cooktop



VICU165-6B 36"W. Six-Element Cooktop





	VICU105-4B		VICU165-6B
Overall width	30-3/4" (78.1 cm)		36-3/4" (93.3 cm)
Overall height (from bottom)		6-11/16" (17.0 cm)	
To top of knobs		7-1/2" (19.1 cm)	
To top of cooking surface		6" (15.2 cm)	
To bottom edge of frame		4-1/16" (10.3 cm)	
Overall depth (from rear)		21" (53.5 cm)	



PLANNING AND DESIGN GUIDE VIKINGRANGE.COM • 1-888-VIKING1

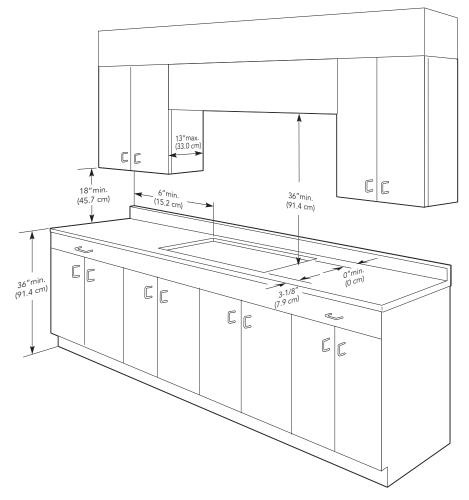
4-1/16"





Dimensions & Specifications

CLEARANCE DIMENSIONS



Minimum clearances from adjacent combustible construction

- Above countertop (36" [91.4 cm])
- Sides—6" (15.2 cm)
- Rear—0" (0 cm)
- Within 6" side clearance; wall cabinets no deeper than 13" (33.0 cm)
- Must be minimum 18" (45.7 cm) above countertop
- Wall cabinets directly above cooktop must be minimum 36" (91.4cm) above the countertop.
- 1. The cooktop may be installed directly to existing base cabinets.
- 2. The cooktop **cannot** be installed directly adjacent to sidewalls, tall cabinets, tall appliances, or other side vertical surfaces above 36" (91.4 cm) high. There must be a minimum of 6" (15.2 cm) side clearance from the cooktop to such combustible surfaces above the 36" (91.4 cm) counter height.
- 3. Within the 6" (15.2 cm) side clearance

to combustible vertical surfaces above 36" (91.4 cm), the maximum wall cabinet depth must be 13" (33.0 cm) and wall cabinets within this 6" (15.2 cm) side clearance must be 18" (45.7 cm) above the 36" (91.4 cm) high countertop.

4. Wall cabinets above the cooktop must be a minimum of 36" (91.4 cm) above the countertop for a full width of the cooktop. This minimum height requirement does not apply if a hood is installed over the cooking surface.
The bottom of the hood should be 30" (76.2 cm) min. to 36" (91.4 cm) above the countertop. This would typically result in the bottom of the hood being 66" (167.6 cm) to 72" (182.9 cm) above the floor. Refer to the hood installation instructions for further information.

Warning

The use of cabinets for storage above the appliance may result in a potential burn hazard. If a cabinet storage is to be provided the risk can be reduced by installing a hood that projects horizontally a minimum of 5" (12.7 cm) beyond the bottom of the cabinets.

Important: The electronic components for the induction elements in the cooktop need some air circulation. To ensure long life of electronic components, it is required that a minimum of 8" (20.3 cm) open space remain between the bottom of the cooktop and any shelf underneath. The maximum length of the shelf underneath is 18" (45.7cm). There should be no partition or shelf directly underneath the unit. It is also required that the exit air ports at the rear are not blocked. There should be a minimum of 1-1/4" (3.2 cm) space between the exit air ports at the rear of the unit and any nearby obstruction, including downdrafts.



VIKINGRANGE.COM • 1-888-VIKING1





UTILITY REQUIREMENTS

GAS

• Not applicable



ACCESS REQUIREMENTS



VICU105-4B 30"W. Four-Element Cooktop



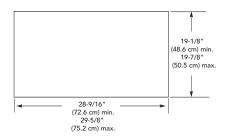
VICU165-6B 36"W. Six-Element Cooktop

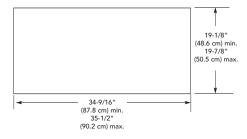


- included* • 3-wire conduit with a
- No. 10 ground wire • 240 – 208/120V/60 Hz
- Maximum amp usage-(240V/208V) o 4B-37.5/33.0 o 6B—56.3/49.0
- * Do not use an extension cord with this appliance.

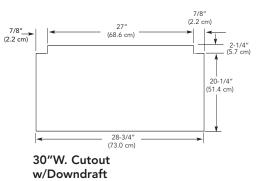


PLUMBING Not applicable

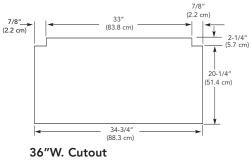




30"W. Cutout



36"W. Cutout



w/Downdraft

Note: Before cutting countertop cutout, check the inside clearance available from the inside back wall to the proposed placement of the cooktop. A minimum of 1-1/4" (3.2 cm) is required from the back wall of the cooktop to the inside wall of the back cabinet. This may require a distance greater than the 0" minimum approved distance.

	VICU105-4B	VICU165-6B	
Cutout width	28-9/16" (72.6 cm) min.	34-9/16" (87.8 cm) min.	
	29-5/8" (75.2 cm) max.	35-1/2" (90.2 cm) max.	
Cutout depth	19-1/8" (48.6 cm) min. to 19-7/8" (50.5 cm) max.		
Surface burner rating	<u>240V</u> <u>208V</u>	<u>240V</u> <u>208V</u>	
Right front	1,200 watts 1,040 watts	1,200 watts 1,040 watts	
Right rear	3,300 watts /2,800watts	3,300 watts 2,800watts	
Left front	2,700 watts 2,340 watts	1,800 watts	
Left rear	1,800 watts 1,560 watts	2,700 watts 2,340 watts	
Center front	N/A	2,700 watts 2,340 watts	
Center rear	N/A	1,800 watts 1,560 watts	









WARRANTY INFORMATION*

• One-year full warranty—complete product

- Five-year limited warranty—surface burners and electric elements
- Ninety-day limited warranty-cosmetic parts such as glass, painted, and decorative items

* For complete warranty see Use & Care Guide. Warranty valid on Viking products shipped within the United States and Canada.



PLANNING AND DESIGN GUIDE VIKINGRANGE.COM • 1-888-VIKING1